#### NATURE NOTES



# Strong foraging preferences for Ribes alpinum (Saxifragales: Grossulariaceae) in the polyphagous caterpillars of Buff-tip moth Phalera bucephala (Lepidoptera: Notodontidae)

Juliano Morimoto<sup>1</sup> | Zuzanna Pietras<sup>2</sup>



<sup>1</sup>School of Biological Sciences, University of Aberdeen, Aberdeen, UK

<sup>2</sup>Department of Physics, Chemistry and Biology (IFM), Linköping University, Linköping, Sweden

#### Correspondence

Juliano Morimoto, School of Biological Sciences, University of Aberdeen, Zoology Building, Tillydrone Ave, Aberdeen AB24 2T7. UK.

Email: juliano.morimoto@abdn.ac.uk

#### Funding information

Stiftelsen för Strategisk Forskning

### Abstract

- 1. Herbivorous insects such as butterflies and moths are essential to natural and agricultural systems due to pollination and pest outbreaks. However, our knowledge of butterflies' and moths' nutrition is fragmented and limited to few common, charismatic, or problematic species.
- 2. This gap precludes our complete understanding of herbivorous insects' natural history, physiological and behavioral adaptations that drive how species interact with their environment, the consequences of habitat fragmentation and climate change to invertebrate biodiversity, and pest outbreak dynamics.
- 3. Here, we first report a population of the Buff-tip moth Phalera bucephala (Lepidoptera: Notodontidae) feeding on a previously unknown family of host plants, the mountain currant Ribes alpinum (Saxifragales: Grossulariaceae). This is the first report of a Notodontid moth feeding on Grossulariaceae hosts.
- 4. Using no-choice and choice assays, we showed that P. bucephala has strong foraging preferences for a previously unknown hosts, the R. alpinum but also, although to a smaller extent, R. uva-crispa compared with a previously known host (the Norway maple Acer sp.).
- 5. These findings demonstrate that P. bucephala feed on—and show strong preference for Grossulariaceae host plants, indicating flexible physiological mechanisms to accommodate hosts plants from various families. This makes this species a potential model organism to study the behavioral and physiological mechanisms underpinning insect-plant interactions and diet breadth evolution.
- 6. We discuss the broad ecological implications of these observations to the biology of the species, the potential negative effects of interspecific competition with endemic specialist moths, and highlight questions for future research.

## KEYWORDS

diet breadth, ecological specialization, niche, polyphagy, range shift

This is an open access article under the terms of the Creative Commons Attribution License, which permits use, distribution and reproduction in any medium, provided the original work is properly cited.

© 2020 The Authors. Ecology and Evolution published by John Wiley & Sons Ltd.

### 1 | INTRODUCTION

Herbivorous insects display a wide variety of nutritional strategies in relation to diet, ranging from strict specialism (e.g., the Large Blue Phengaris arion, Drosophila seichellia) to broad generalism (e.g., Lymantria dispar, D. suzukii) (Forister et al., 2015). Diet breadth influences physiological, morphological, and behavioral adaptations that shape the evolutionary trajectory of populations (Deane Bowers & Puttick, 1988; Poisot et al., 2011; Roughgarden, 1972). A complete understanding of the diet breadth of a species provides fundamental knowledge about species' ecology, which can be useful for modeling species distribution and inform strategies for control of pest species (Clarke et al., 2011; Jaenike, 1990). Importantly, with the current recognition of the worldwide decline of insect species (Conrad et al., 2006; Didham et al., 2020; Saunders et al., 2020), particularly specialists (i.e., "functional homogenisation", Clavel et al., 2011), there is an unprecedented urgency for documenting suitable host plants of threatened species as well as species that can become/ are pests. With this knowledge, it is possible to incorporate natural history into eco-evolutionary studies which will allow for informed decisions aimed to protect species in decline while mitigating negative effects of invasive or competitively superior species in a given ecosystem (Paine & Millar, 2002; Travis, 2020).

Here, we report a natural history observation of the Buff-tip moth *Phalera bucephala* (Lepidoptera: Notodontidae) (Figure 1a) utilizing a previously unknown host plant, the alpine currant *Ribes alpinum* (Saxifragales: Grossulariaceae) (Figure 1b). Then, using a set of no-choice and choice foraging assays, we showed that *R. bucephala* displays strong foraging preferences for *Ribes* plants compared maple *Acer* sp., a previously known hosts of this moth species. These findings have ecological implications to our understanding of the interactions between herbivorous insects and (previously undescribed) host plants, as well as the interactions between moth species, particularly in the Nordic region. Given that *P. bucephala* have been considered a transient pest in mainland Europe and the UK, our findings open questions in both applied and fundamental ecology.

# 2 | MATERIAL AND METHODS

All data were analyzed in R software version 3.6.2 (R Development Team, 2010) while plots were made using the "ggplot2" package (Wickham, 2016).

## 2.1 | Study organism: Phalera bucephala

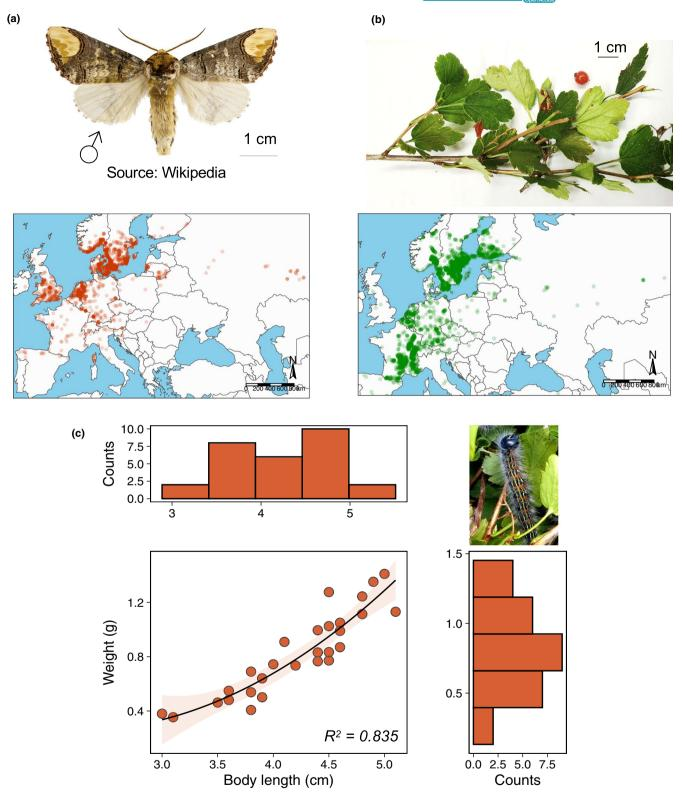
The Buff-tip moth *Phalera bucephala* Linnaeus (1758) is a nocturnal moth found in mainland Europe, the UK, and Asia, particularly Russia (Heath, 1983) (Figure 1a). *Phalera bucephala* are relatively large moths with reported wingspan of 55–68 mm (http://www.wildlifeinsight.com/buff-tip-moth-phalera-bucephala/). With its appearance of a "broken twig," *P. bucephala* is unique in its appearance and

readily recognized in moth traps. Importantly, this species has been considered a pest of apple trees in Lithuania during the times of the Soviet Union (Molis, 1970) as well as transient pests in the UK (Port & Thompson, 1980). *Phalera bucephala* outbreaks have been associated with increasing nitrogen content in the environment (Port & Thompson, 1980), and more recently, efforts to control *P. bucephala* have been published in the literature (Gninenko, 2009). Despite this, virtually no information about the natural history of this species is available in the literature, especially in regards to their dietary habits. This gap in our knowledge precludes us to understand the underlying ecological factors that can drive future outbreaks of this species and hamper our ability to predict how this transient pest will respond to ongoing climatic changes.

Phalera bucephala is a polyphagous species reportedly feeding on 10 host-plant families (Table 1). Eggs are deposited in clusters (http://www.wildlifeinsight.com/buff-tip-moth-phalera-bucephala/), which have adaptive morphological structures in the egg to withstand potentially toxic substances exuding from host plants (Chauvin et al., 1974). As with other Lepidopterans, Phalera bucephala caterpillars are gregarious for the early stages of larval development but become solitary in the late larval instars (Sterling & Henwood, 2020). Larvae feeds in summer and autumn before pupating in September-October; pupation occurs in the soil and individuals overwinter as pupa (Sterling & Henwood, 2020). Although few physiological aspects of P. bucephala larval nutrition have been studied [e.g., food utilization (Evans, 1939) and lipid content (Schmidt & Osman, 1962)], P. bucephala remains a species with very scarce information of its nutritional ecology.

# 2.2 | Observation site and specimen and food collections

P. bucephala caterpillars were observed in Ryd, a suburban area of the city of Linköping, Sweden (coordinates of the observation site: 58°24'29.6"N 15°34'08.7"E). Twenty-eight caterpillars from the observation site were collected and placed in commercial buckets (20 L) containing c. 100 g of soil. Soil was collected with a spoon directly under the Ribes alpinum (Figure 1b) tree where caterpillars were observed. We also collected branches of the original plant R. alpinum, alongside with feeding caterpillars, using a scissor. Branches of c. 45 cm in length were pruned. This allowed us to collect caterpillars with minimum disturbance, while simultaneously collecting food (fresh leaves collected from the original plant). Water was provided by sprinkling tap water onto the leaves and soil in the bucket. Water was provided once a day in dried days or whenever showers occurred in the region. We allowed caterpillars to acclimatize to these conditions outdoors, with food and water ad libitum and fluctuating temperature and humidity similar to that of the environment, for 24 hr. We collected fresh branches of R. alpinum daily, both from the original plants and from a site within the adjacent forest (Rydskogen, Linköping, coordinates: 58°24'49.7"N 15°34′52.4″E). Caterpillars and host plants were identified using



**FIGURE 1** Natural history report of a previously undescribed host plant, the alpine currant, for the Buff-tip moth. (a) Adult male P. bucephala (image from the public domain) and recorded observations (N = 5,000) of P. bucephala. (b) P. alpinum specimen from the collection site and recorded observations (P = 5,000) of P. alpinum in Europe. Data queried from the GBIF database on the July 27, 2020. (c) Morphometrics of third instars P. bucephala developing in P. alpinum. Top-left panel: histogram of caterpillars' body length (in cm) in the sample. Top-right panel: P. bucephala specimen feeding in P. alpinum. Note the characteristic "V" yellow mark in the caterpillars' head. Bottom right panel: histogram of caterpillars' body weight (in P0) in the sample. Main panel: Relationship between caterpillars' body length and weight. Model fit obtained with a polynomial regression of degree = 2. Equation: Weight P10 kings = (Length P13 constants and P13 constants are caterpillars.

**TABLE 1** Recorded dietary breadth *Phalera bucephala*. Data obtained from queries to the Natural History Museum in London (https://www.nhm.ac.uk)

Host-plant family	Host-plant species	Country
Aceraceae	Acer platanoides	Finland
	Betula sp.	Europe
Betulaceae	Betula pendula	Finland
	Betula pubescens	Finland
Corylaceae	Corylus sp.	Europe
	Corylus sp.	Europe
Leguminosae	Laburnum sp.	Europe
	Robinia sp.	Europe
Salicaceae	Populus balsamifera	Finland
	Populus tremula	Finland
Rosaceae	Prunus sp.	Europe
	Rosa sp.	Europe
	Rosa rubrifolia	Finland
Fagaceae	Quercus sp.	Europe
	Quercus petraea	British Isles
	Quercus robur	British Isles
	Quercus robur	Finland
Salicaceae	Salix alba	British Isles
	Salix caprea	Finland
	Salix cinerea	Finland
	Salix lapponum	Finland
	Salix phylicifolia	Finland
Tiliaceae	Tilia sp.	Europe
	Tilia cordata	Finland
	Tilia platyphyllos	Finland
Ulmaceae	Ulmus sp.	Europe
	Ulmus sp.	Finland
	Ulmus procera	British Isles
Caprifoliaceae	Viburnum	Europe

morphological traits, distribution information of species within families, public museum databases (e.g., Dyntaxa at www.dyntaxa.se) and, for caterpillars, a field guide (Sterling & Henwood, 2020); we also uploaded images to iNaturalist for identification (Nugent, 2018; Unger et al., 2020; Van Horn et al., 2018).

### 2.3 | Field excursions

We had field excursions both to the surrounding observation site and to the adjacent forest. Excursions were made both on foot and on bicycles, and were made both early morning (between 7 and 9 a.m.) and evening (between 10 and 11 p.m.) for the subsequent

2 days following our observation or once a day (usually mornings) for the next 5 days. During mornings and evenings, *P. bucephala* feed on the edge of branches which facilitated our detection when walking pass or cycling pass, at a very slow speed, through *R. alpinum* trees. During these excursions, we followed paths (both in the suburban area and in the forest) and only covered the portion of the adjacent forest that was closest to the observation site. Nonetheless, sporadic more distant excursions through the forest and the neighborhood were also conducted at least twice a week since our first observation until the submission of the paper. We also collected morphometric data using a commercial ruler and a Denver Instrument<sup>®</sup> scale with 0.001 g precision (Figure 1c).

## 2.4 | Foraging behavior

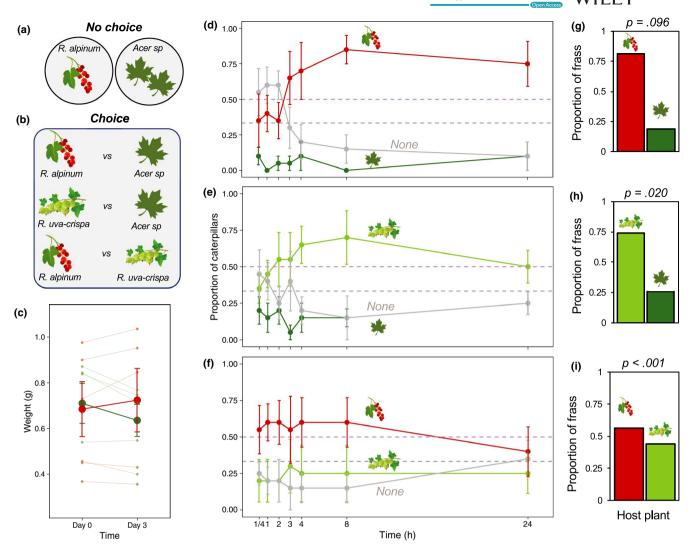
Next, we wonder whether or not this population (a) could feed and grow in both currant (undescribed host) and maple (known host) and (b) there was foraging preference for currant as opposed to maple. To do this, we performed two sets of experiments: *No-choice* and *Choice* experiments (Figure 2a,b).

# 2.4.1 | No-choice foraging experiment

Ten caterpillars were weighed as described previously and allocated to either currant or maple dietary treatments (N = 5 per treatment), where they had food and water ad libitum for three consecutive days. To avoid introducing confounding effects of social treatment, each treatment was a feeding group of caterpillars since group feeding is common in this species. Within each group, we marked individuals with varying dot patterns in the upper portion of their heads (i.e., two dots on the left side, two dots on the right side, one dot in each of the sides in the same line, dots in diagonal with left side dot higher than right dot, and diagonal with right side dot higher than left dot). We weighted each individual at prior to the start of the experiment as well as after 3 days; the difference between the initial weight and the final weight after 3 days for each individual was used as a proxy for caterpillars' growth. Caterpillars were maintained outdoors throughout the duration of the experiment. We used twoway ANOVA with time and diet treatment as factors for statistical inference.

### 2.4.2 | Choice foraging experiment

Five replicate groups containing four caterpillars were randomly assembled for the choice experiment. The choice experiment ran for three rounds in consecutive days, where the diet choices varied in each of the days (see below). No molts were observed, confirming that all experiments were ran in the third-instar stage. Prior to the onset of every round, groups were starved for 30 min, before being released simultaneously in Styrofoam boxes with dimensions of c.



**FIGURE 2** Empirical evidence reveals strong evidence of *Ribes* preference in *P. bucephala*. (a, b) Schematic example of the experimental design for the No-choice (a) and Choice (b) assays. (c) *P. bucephala* weight (in g). (d, f) Proportion of cateprilars in each of the plants in the Choice experiments. (d) *Acer* sp. (maple) versus *R. alpinum* (mountain currant); (e) *Acer* sp. versus *R. uva-crispa* (gooseberry); (f) *R. uva-crispa* versus *R. alpinum*. "None" refers to the proportion of individuals foraging around the arena and not in any of the food plants. Red: *R. alpinum*, Light green: *R. uva-crispa*; Dark green: *Acer* sp. (g–i) Proportion of frass in each of the quadrants containing the host plants in the Choice experiment. *p*-Values obtained from chi-square test with Monte-Carlo simulations

 $25 \, \mathrm{cm} \times 25 \, \mathrm{cm} \times 20 \, \mathrm{cm}$  with food choices, a moist cotton wool at the bottom for moisture and water accessibility and covered with a lid to prevent caterpillars from escaping and to minimize visual cues during the experiment (see e.g., Morimoto, Nguyen, et al., 2019; Morimoto, Tabrizi, et al., 2019 for similar approach in other species). In the first round, groups were given a choice between mountain currant R. alpinum and maple Acer sp. We scored the number of caterpillars in each plant and the number of caterpillars that were in neither plant (i.e., "None") (e.g., on the lid or on the sides of the box) at 15 min (1/4 hr), 1, 2, 3, 4, 8, and 24 hr after the onset of the experiment. Thus, in each round, caterpillars had three foraging possibilities (e.g., currant, maple, and no choice). In the second and third rounds, the experimental design was identical but with diet choices of gooseberry R. uva-crispa or maple Acer sp., and gooseberry R. uva-crispa or mountain currant R. alpinum, respectively (Figure 2b). Each round

was analyzed separately. To analyze foraging decisions, we fitted a generalized additive model (GAM) and compared differences in the smooth parameter for these models between the three possible choices within each round. GAMs fitting matched the trends of the data, corroborating the goodness of fit of the model (see Figure S1). At the end of each round, we also drew a line which divided the box into halves, each representing a quadrant, and counted the number of frass present onto and around each of the food plants to calculate a proportion of time each caterpillar spent in each of the food quadrants. These data complemented our direct behavioral observations of the food choices. We calculated the proportion of frass in each of the food plants as the total number of frass onto and around the plant divided by the total number of frass in the box. We then compiled the data into a table and used chi-square test for statistical inference with *p*-values obtained with Monte-Carlo simulations.

### 3 | RESULTS

# 3.1 | Undescribed host plant for *P. bucephala* caterpillars

We observed a population of >30 third instar Phalera bucephala caterpillars feeding on the apical portion of the stems of the new host plant-the mountain currant Ribes alpinum (Saxifragales: Grossulariaceae) (Figure 1a,b) in a suburban region of Linköping (Sweden). We collected 28 specimens (see Section 2) and found that caterpillars had average length of  $4.210 \pm 0.104$  cm and average weight of  $0.823 \pm 0.057$  grams (Figure 1c). Considering that a fully grown caterpillar can range from 6.5 to 7.5 cm (http://www. wildlifeinsight.com/6263/buff-tip-moth-identification-guide/), our data suggest that R. alpinum is a suitable host for P. bucephala growth and development. Other known host species were present in nearby regions, including the maple tree Acer sp., roses Rosa sp., Betula sp., oak Quercus sp., and Viburnum sp., all within 20-100 m of the observation site but none of which were used by P. bucephala. Field excursions and search in other mountain currant plants around the recorded region as well as in the adjacent forest (Rydskogen, Linköping) for the following week did not result in further encounters with the caterpillars, suggesting that the use of R. alpinum as host is yet relatively uncommon. When we offered R. alpinum fresh leaves collected from both the original plant and host plant from the aforementioned forest where gardening fertilizers were unlikely used, all 28 caterpillars (100%) were observed readily feeding on leaves from both sources, suggesting that P. bucephala caterpillars feeding on R. alpinum was unlikely a consequence of larval foraging preferences for increased nitrogen host plants in a particular location.

# 3.2 | No-choice experiment reveals potential costs of non-*Ribes* feeding

Although not statistically significant (*Time* × *Host plant*:  $F_{1,16}$ : 0.278, p = .605), there was a trend for caterpillars to decrease body weight after feeding for 3 days on maple *Acer* sp., whereas the opposite trend was found for caterpillars feeding on *Ribes alpinum* (Figure 2c). There were also no statistically significant main effects of time (*Time*:  $F_{1,16}$ : 0.026, p = .872) or host plant on caterpillars' weight (*Host plant*:  $F_{1,16}$ : 0.086, p = .772).

# 3.3 | Choice experiment: *P. bucephala* caterpillars display strong preference for *Ribes* host plants

*P. bucephala* showed strong preference for *Ribes* plants in choice experiments (Figure 2d-f; see also Figure S1). For instance, when given a choice between *R. alpinum* and *Acer* sp., or *Ribes uva-crispa* and *Acer* sp., caterpillars strongly preferred *Ribes* plants (*Contrast*:

R. alpinum vs. Acer: 2.279  $\pm$  0.371; p < .001; R. uva-crispa vs. Acer:  $1.175 \pm 0.238$ ; p < .001; Table S1). Interestingly, for both rounds of choice with R. alpinum and R. uva-crispa, caterpillars seemed to forage for the first few hours after the onset of the experiment, shown by the relatively higher proportion of caterpillars in neither of the plants. However, after approximately 2 hr, caterpillars displayed a sharp preference for Ribes plants that were sustained for the remaining of the experiment (Figure 2d,e), although this was more strongly observed for R. alpinum. This pattern emerged as a result of foraging caterpillars choosing to feed on Ribes plants, which generated almost mirror images between the sigmoidal curves of the proportion of caterpillars in Ribes plants and the proportion of caterpillars foraging in the arena (Figure 2d,e). The proportion of caterpillars feeding on Acer sp. remained low and linear throughout the experiments (Figure 2d,e). In fact, the sigmoidal pattern of diet choice observed for R. alpinum was significantly different from the linear pattern observed for Acer sp. (edf = 1.899, Chisq = 6.864; p = .043; Table S1), although similar, the sigmoidal pattern of foraging preference for R. uva-crispa was not statistically different from the linear pattern observed for Acer sp. (edf = 1.657, Chisg = 1.619; p = .453; Table S1). Together, these results revealed that P. bucephala displayed strong preference for R. alpinum and, to a smaller extent, R. uva-crispa (Figure 2d,e). To confirm that P. bucephala had stronger preference for R. alpinum as opposed to R. uva-crispa, we ran the final round of the foraging choice experiment with both plants as food options. Interestingly, the sigmoidal patterns observed in the choice rounds with Acer sp. disappeared (Figure 2f). Yet, P. bucephala still displayed stronger preference for R. alpinum (Gooseberry vs. Currant:  $0.853 \pm 0.208$ ; p < .001; Table S1) although no nonlinear trends were observed in the data (Figure 2f; Table S1). This preference was nevertheless weaker, and 24 hr after the onset of the choice experiment, the proportion of caterpillars in R. alpinum, R. uva-crispa and foraging (none) was equal and equivalent to a random distribution across the three options (Figure 2f). The proportion of frass in each of the food choices corroborated these results (see Figure 2g-i).

## 4 | DISCUSSION

In this study, we described for the first time a previously unknown host plant for *P. bucephala*, a moth species that has been considered a transient pest in Europe and the UK. This is the first report of a Notodontid moth feeding on Grossulariaceae host plants, which expands our understanding of the family-level diet breadth of Notodontid moths. With dietary no-choice and choice experiments, we showed that *P. bucephala* displayed strong dietary preferences for *Ribes* plants, particularly *R. alpinum*, revealing some level of dietary specialization to this undescribed host. These results have implications to both the natural history and ecology of Notodontid moths, as well as to the interaction of *P. bucephala* with other moth species. Below, we discuss our findings and highlighting their ecological significance.



# 4.1 | Strong preference for previously undescribed host

Understanding larval foraging decisions in complex heterogenous dietary habitats has been an important topic of research in evolutionary ecology (Schultz, 1983; Singer & Stireman, 2001). In many circumstances, larvae (especially caterpillars) can display accurate foraging decisions and given the availability of more suitable hosts nearby, change hosts to match host quality with larval preferences (Schultz, 1983) (see also evidence for accurate choice in other insect larvae; e.g., beetles: Messina, 1982, flies: Morimoto, Tabrizi, et al., 2019). In this study, we showed that, although feeding in a previously undescribed host, P. bucephala caterpillars showed strong preferences for Ribes plants over a previously known host for this species. This preference was particularly higher for Ribes alpinum, the plant in which our original natural history observation was made. Given that butterflies acquire preferences for novel hosts during early exposure to novel hosts' odors and transmit these acquired preferences to their offspring (Gowri et al., 2019), our findings suggest that the association between P. bucephala and Ribes host plants could to persist over generations.

# 4.2 | Could Ribes host support range expansion?

Novel host-plant associations are crucial for distribution range of many insects and particularly relevant in studies of invasion of insect pests (Bertheau et al., 2010). Chemical similarity between novel and ancestral plants affects the ability of insects' to utilize the novel host and also alters insect population dynamics in ways that can facilitate range expansion (Ammunét et al., 2011). For instance, chemical similarity between two pine trees (i.e., the ancestral host Pinus contorta var. latifolia and the novel host Pinus banksiana) likely underpinned the successful expansion of the mountain pine beetle (Dendroctonus ponderosae) to jack pine forests (Erbilgin et al., 2014). Here, we showed that P. bucephala can feed in Ribes, a host which belongs to a previously unknown family of plants that can be used by this species. We do not know whether our observation is evidence for preference to an evolutionarily novel Grossulariaceae host or if Notodontid moths (in particular, P. bucephala) has evolved feeding abilities to Grossulariaceae plants in the past but has only been documented now. Future phylogeographic studies should provide insights into this. However, if our observation does represent evidence for the evolution of feeding into a novel host, this could open up new avenues through which P. bucephala could expand its range, either by shifting to hosts with similar chemical composition to Ribes or by using Ribes as hosts in novel habitats. For instance, while P. bucephala is relatively common in Europe, there have not yet been records, to our knowledge, of this species in North America (Figure 1). Yet, R. alpinum (and other Ribes species such as e.g., Gooseberry Ribes uva-crispa) are widely distributed in the Northern hemisphere. If P. bucephala can

use *Ribes* species as host, it is at least possible that *P. bucephala* could expand its distribution range (naturally or by human introduction) to North America. Moreover, even if *P. bucephala* does not reach North America, it is possible that climate change, which imposes particularly strong effects in high latitudes (e.g., Bunn et al., 2007), could contribute to an increase in temperature that leads to an expansion in latitudinal range of *P. bucephala* supported by the use of *Ribes* sp. as hosts in the south of Europe.

# 4.3 | Species interactions: can *P. bucephala* outcompete *Ribes*-specialists?

Although P. bucephala is unlikely to be under threat of extinction, our observation that P. bucephala uses R. alpinum as hosts raises many questions with important implications to interspecific interaction in the Nordic region. For instance, the moth Euhyponomeutoides ribesiella de Joannis (1900) (Lepidoptera: Yponomeutidae) is known to be a Ribes-specialist moth of the Nordic region (Figure 3). It is possible that E. ribesiella could face interspecific competition with P. bucephala if the prevalence of Ribes feeding in the latter species increases. As P. bucephala is a polyphagous species, this competition could displace the specialist E. ribesiella thereby decreasing the available habitats in which E. ribesiella can utilize. In turn, this could decrease E. ribesiella population sizes and population connectivity (i.e., fragmentation), ultimately leading to E. ribesiella extinction. Better understanding such interspecific competition between a generalist and a specialist species in high latitudes could shed light into the worldwide pattern of functional homogenization observed across taxa (Clavel et al., 2011), including herbivorous insects (Deguines et al., 2016; Harvey & MacDougall, 2015; Merckx & Van Dyck, 2019). A key question for future research is as follows: what are the implications of P. bucephala feeding no Grossulariaceae to other herbivorous insect species?

### 5 | CONCLUSION

We observed, for the first time, *P. bucephala* feeding on *Ribes*. Such dietary flexibility to host plant families suggest that *P. bucephala* and possibly all Notodontids possess strong physiological robustness to cope with varying phytochemical defences (see e.g., Volf et al., 2015, review by Ali & Agrawal, 2012). This opens up the potential for *P. bucephala* to become a good study system to test dietary shifts, plastic responses to different diets, as well as physiological mechanisms used by herbivorous insects to cope with host-plant defences. Future studies should investigate the phylogeographic patterns of Notodontid moths and Grossulariaceae hosts to better understand the origins of this relationship, as well as the broader ecological implications of generalists acquiring the potential to exploit novel host plants, particularly those used by other specialist species. This can help us better understand the origin and consequences of ecological



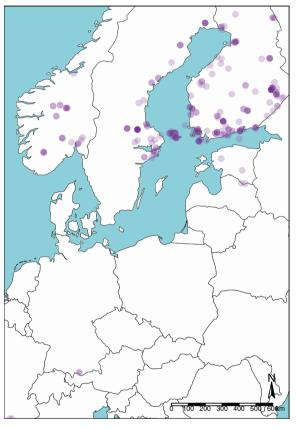


FIGURE 3 Potential for interspecific competition with *Ribes*-specialist moths in the Nordic region. *Ribes*-specialist moth of the Nordic region *Euhyponomeutoides ribesiella*. *Top panel*: *E. ribesiella* specimen (image from the public domain). *Right panel*: *E. ribesiella* recorded diet breadth. Note that *E. ribesiella* feeds on *Ribes* species. *Main panel*: All GBIF recorded observations (N = 280) of *E. ribesiella* across its distribution range. Data queried from the GBIF database on the July 27, 2020

# Hostplant species

Ribes sp

Ribes alpinum

Ribes himalense

Ribes nigrum

Ribes uva-crispa

dynamics driven by diet breadth, helping raise exciting new questions (and answers) for basic, applied and conservation ecology of insects.

### **ACKNOWLEDGMENTS**

We would like to thank Prof Maria Sunnerhagen for allowing access to the precision scale used to weight the caterpillars. ZP is funded by the Swedish Foundation for Strategic Research (SSF) within the Swedish National Graduate School in Neutron Scattering (SwedNess).

### CONFLICT OF INTEREST

The authors have no conflict of interests to declare.

### **AUTHOR CONTRIBUTIONS**

Juliano Morimoto: Conceptualization (lead); Data curation (lead); Formal analysis (lead); Investigation (equal); Methodology (lead); Visualization (lead); Writing-original draft (equal); Writing-review

& editing (lead). **Zuzanna Pietras:** Conceptualization (supporting); Formal analysis (supporting); Investigation (equal); Writing-original draft (equal); Writing-review & editing (supporting).

### DATA AVAILABILITY STATEMENT

Raw data are available in Dryad https://doi.org/10.5061/dryad.pk0p2ngkx.

### ORCID

Juliano Morimoto https://orcid.org/0000-0003-3561-1920

### **REFERENCES**

Ali, J. G., & Agrawal, A. A. (2012). Specialist versus generalist insect herbivores and plant defense. *Trends in Plant Science*, 17(5), 293–302. https://doi.org/10.1016/j.tplants.2012.02.006

Ammunét, T., Klemola, T., & Saikkonen, K. (2011). Impact of host plant quality on geometrid moth expansion on environmental and local population scales. *Ecography*, 34(5), 848–855. https://doi.org/10.1111/j.1600-0587.2011.06685.x

- Bertheau, C., Brockerhoff, E. G., Roux-Morabito, G., Lieutier, F., & Jactel, H. (2010). Novel insect-tree associations resulting from accidental and intentional biological 'invasions': A meta-analysis of effects on insect fitness. *Ecology Letters*, 13(4), 506–515. https://doi.org/10.1111/j.1461-0248.2010.01445.x
- Bunn, A. G., Goetz, S. J., Kimball, J. S., & Zhang, K. (2007). Northern high-latitude ecosystems respond to climate change. Eos, Transactions American Geophysical Union, 88(34), 333–335. https:// doi.org/10.1029/2007EO340001
- Chauvin, G., Kahn, R., & Barrier, R. (1974). Comparaison des oeufs des lepidopteres Phalera bucephala L. (Ceruridae), Acrolepia assectella Z. et Plutella maculipennis Curt. (Plutellidae): Morphologie et ultrastructures particulieres du chorion au contact du support vegetal. International Journal of Insect Morphology and Embryology, 3(2), 247-256.
- Clarke, A. R., Powell, K. S., Weldon, C. W., & Taylor, P. W. (2011). The ecology of Bactrocera tryoni (Diptera: Tephritidae): What do we know to assist pest management? *Annals of Applied Biology*, 158(1), 26–54. https://doi.org/10.1111/j.1744-7348.2010.00448.x
- Clavel, J., Julliard, R., & Devictor, V. (2011). Worldwide decline of specialist species: Toward a global functional homogenization? Frontiers in Ecology and the Environment, 9(4), 222–228. https://doi. org/10.1890/080216
- Conrad, K. F., Warren, M. S., Fox, R., Parsons, M. S., & Woiwod, I. P. (2006). Rapid declines of common, widespread British moths provide evidence of an insect biodiversity crisis. *Biological Conservation*, 132(3), 279–291. https://doi.org/10.1016/j.biocon.2006.04.020
- Deane Bowers, M., & Puttick, G. M. (1988). Response of generalist and specialist insects to qualitative allelochemical variation. *Journal of Chemical Ecology*, 14(1), 319–334. https://doi.org/10.1007/BF010 22549
- Deguines, N., Julliard, R., De Flores, M., & Fontaine, C. (2016). Functional homogenization of flower visitor communities with urbanization. *Ecology and Evolution*, 6(7), 1967–1976. https://doi.org/10.1002/ece3.2009
- Didham, R. K., Barbero, F., Collins, C. M., Forister, M. L., Hassall, C., Leather, S. R., Packer, L., Saunders, M. E., & Stewart, A. J. A. (2020). Spotlight on insects: Trends, threats and conservation challenges. *Insect Conservation and Diversity*, 13(2), 99–102. https://doi.org/10.1111/icad.12409
- Erbilgin, N., Ma, C., Whitehouse, C., Shan, B., Najar, A., & Evenden, M. (2014). Chemical similarity between historical and novel host plants promotes range and host expansion of the mountain pine beetle in a naïve host ecosystem. *New Phytologist*, 201(3), 940–950. https://doi.org/10.1111/nph.12573
- Evans, A. C. (1939). The utilisation of food by the larvae of the bufftip, Phalera bucephala (Linn.) (Lepidopt.). Proceedings of the Royal Entomological Society of London Series A, General Entomology, 14(2–3), 25–30
- Forister, M. L., Novotny, V., Panorska, A. K., Baje, L., Basset, Y., Butterill, P. T., Cizek, L., Coley, P. D., Dem, F., Diniz, I. R., Drozd, P., Fox, M., Glassmire, A. E., Hazen, R., Hrcek, J., Jahner, J. P., Kaman, O., Kozubowski, T. J., Kursar, T. A., ... Dyer, L. A. (2015). The global distribution of diet breadth in insect herbivores. *Proceedings of the National Academy of Sciences USA*, 112(2), 442–447. https://doi.org/10.1073/pnas.1423042112
- Gninenko, Y. (2009). Preliminary results of using of Neemazal-T/S against larvae of buff-tip moth (Phalera bucephala L. Lepidoptera: Notodontidae) in the laboratory. Biological Control of Plant, Medical and Veterinary Pests, 257, 258–260.
- Gowri, V., Dion, E., Viswanath, A., Piel, F. M., & Monteiro, A. (2019). Transgenerational inheritance of learned preferences for novel host plant odors in *Bicyclus anynana* butterflies. *Evolution*, 73(12), 2401–2414. https://doi.org/10.1111/evo.13861

- Harvey, E., & MacDougall, A. S. (2015). Spatially heterogeneous perturbations homogenize the regulation of insect herbivores. *The American Naturalist*, 186(5), 623–633. https://doi.org/10.1086/683199
- Heath, J. (1983). The moths and butterflies of Great Britain and Ireland: Sphingidae-Noctuidae; Noctuinae and Hademinae (vol. 9). Blackwell Scientific.
- Jaenike, J. (1990). Host specialization in phytophagous insects. *Annual Review of Ecology and Systematics*, 21(1), 243–273. https://doi.org/10.1146/annurev.es.21.110190.001331
- Merckx, T., & Van Dyck, H. (2019). Urbanization-driven homogenization is more pronounced and happens at wider spatial scales in nocturnal and mobile flying insects. Global Ecology and Biogeography, 28(10), 1440–1455. https://doi.org/10.1111/geb.12969
- Messina, F. J. (1982). Food plant choices of two goldenrod beetles: Relation to plant quality. *Oecologia*, 55(3), 342–354. https://doi.org/10.1007/BF00376922
- Molis, S. (1970). The buff-tip moth (*Phalera bucephala* L.)-a pest of apple trees. *Acta Entomologica Lituanica*, 1, 182–183.
- Morimoto, J., Nguyen, B., Tabrizi, S. T., Lundbäck, I., Taylor, P. W., Ponton, F., & Chapman, T. A. (2019). Commensal microbiota modulates larval foraging behaviour, development rate and pupal production in *Bactrocera tryoni*. BMC Microbiology, 19, https://doi.org/10.1186/s12866-019-1648-7
- Morimoto, J., Tabrizi, S. T., Lundback, I., Mainali, B., Taylor, P. W., & Ponton, F. (2019). Larval foraging decisions in competitive heterogeneous environments accommodate diets that support egg-to-adult development in a polyphagous fly. Royal Society Open Science, 6(4), 190090. https://doi.org/10.1098/rsos
- Nugent, J. (2018). iNaturalist: Citizen science for 21st-century naturalists. *Science Scope*, 41(7), 12.
- Paine, T. D., & Millar, J. G. (2002). Insect pests of eucalypts in California: Implications of managing invasive species. *Bulletin of Entomological Research*, 92(2), 147–151. https://doi.org/10.1079/BER2002151
- Poisot, T., Bever, J. D., Nemri, A., Thrall, P. H., & Hochberg, M. E. (2011). A conceptual framework for the evolution of ecological specialisation. *Ecology Letters*, 14(9), 841–851. https://doi.org/10.1111/j.1461-0248.2011.01645.x
- Port, G. R., & Thompson, J. R. (1980). Outbreaks of insect herbivores on plants along motorways in the United Kingdom. *Journal of Applied Ecology*, 17, 649–656. https://doi.org/10.2307/2402643
- R Development Core Team (2010). R: a language and environment for statistical computing. R Foundation for Statistical Computing. Retrieved from http://www.r-project.org
- Roughgarden, J. (1972). Evolution of niche width. *The American Naturalist*, 106(952), 683–718. https://doi.org/10.1086/282807
- Saunders, M. E., Janes, J. K., & O'Hanlon, J. C. (2020). Semantics of the insect decline narrative: Recommendations for communicating insect conservation to peer and public audiences. *Insect Conservation* and Diversity, 13(2), 211–213. https://doi.org/10.1111/icad.12406
- Schmidt, G. H., & Osman, M. F. H. (1962). Analyse des Raupenöls vom Mondvogel Phalera bucephala L. (Lepidoptera, Notodontidae). Journal of Insect Physiology, 8(3), 233–240. https://doi.org/10.1016/0022-1910(62)90025-2
- Schultz, J. C. (1983). Habitat selection and foraging tactics of caterpillars in heterogeneous trees. Robert F. Denno & Mark S. McClure In *Variable plants and herbivores in natural and managed systems* (pp. 61–90). New York: Academic Press.
- Singer, M., & Stireman, J. (2001). How foraging tactics determine hostplant use by a polyphagous caterpillar. *Oecologia*, 129(1), 98–105. https://doi.org/10.1007/s004420100707
- Sterling, P., & Henwood, B. (2020). Field guide to the caterpillars of Great Britain and Ireland. Bloomsbury Publishing.
- Travis, J. (2020). Where is natural history in ecological, evolutionary, and behavioral science? *The American Naturalist*, 196(1), 1–6. https://doi.org/10.1086/708765

- Unger, S., Rollins, M., Tietz, A., & Dumais, H. (2020). iNaturalist as an engaging tool for identifying organisms in outdoor activities. *Journal of Biological Education*, 4, 1–11. https://doi.org/10.1080/00219 266.2020.1739114
- Van Horn, G., Mac Aodha, O., Song, Y., Cui, Y., Sun, C., Shepard, A., Adam, H., Perona, P., & Belongie, S. (2018). The inaturalist species classification and detection dataset. In *Proceedings of the IEEE conference on computer vision and pattern recognition* (pp. 8769–8778). New York: IEEE Xplore.
- Volf, M., Hrcek, J., Julkunen-Tiitto, R., & Novotny, V. (2015). To each its own: Differential response of specialist and generalist herbivores to plant defence in willows. *Journal of Animal Ecology*, 84(4), 1123–1132. https://doi.org/10.1111/1365-2656.12349
- Wickham, H. (2016). ggplot2: Elegant graphics for data analysis. Springer.

### SUPPORTING INFORMATION

Additional supporting information may be found online in the Supporting Information section.

How to cite this article: Morimoto J, Pietras Z. Strong foraging preferences for *Ribes alpinum* (Saxifragales: Grossulariaceae) in the polyphagous caterpillars of Buff-tip moth *Phalera bucephala* (Lepidoptera: Notodontidae). *Ecol Evol*. 2020;10:13583–13592. https://doi.org/10.1002/ece3.6981