SPECIAL ISSUE Historical and Contemporary Perspectives on Educational Evaluation

education policy analysis archives

A peer-reviewed, independent, open access, multilingual journal



Arizona State University

Volume 26 Number 51

April 16, 2018

ISSN 1068-2341

Digital Divide: A Critical Context for Digitally Based Assessments

Kadriye Ercikan University of British Columbia Canada

> Mustafa Asil University of Otago New Zealand o'?

Raman Grover Ministry of Education Canada

Citation: Ercikan, K., Asil, M., & Grover, R. (2018). Digital divide: A critical context for digitally based assessments. *Education Policy Analysis Archives*, 26(51). http://dx.doi.org/10.14507/epaa.26.3817 This article is part of the Special Issue, *Historical and Contemporary Perspectives on Educational Evaluation: Dialogues with the International Academy of Education*, guest edited by Lorin W. Anderson, Maria de Ibarrola, and D. C. Phillips.

Abstract: Student learning is increasingly taking place in digital environments both within and outside schooling contexts. Educational assessments are following suit, both to take

Journal website: <u>http://epaa.asu.edu/ojs/</u> Facebook: /EPAAA Twitter: @epaa_aape Manuscript received: 1/15/2018 Revisions received: 2/18/2018 Accepted: 2/18/2018

advantage of the conveniences and opportunities that digital environments provide as well as to reflect the mediums of learning increasingly taking place in societies around the world. A social context relevant to learning and assessment in the digital age is the great differences in access to and competence in technology among students from different segments of societies. Therefore, access and competency in relation to technology become critical contexts for evaluations that rely on digitally based assessments. This chapter examines the digital divide between students from different segments of the society and discusses strategies for minimizing effects of digital divide on assessments of student learning. The research focuses on two types of demographic groups-gender and socioeconomic status (SES) groups-that have been highlighted in research on the digital divide. The research utilizes data from IEA's International Computer and Information Literacy Study (ICILS) 2013 for Grade 8 students administered in 21 jurisdictions around the world. It thus provides an international perspective on digital divide as an important context for international assessments as well as assessments within jurisdictions such as Mexico that are conducting assessments in digitally based environments. Keywords: digital divide; digital assessments; ICILS

Un contexto crítico para las evaluaciones con base digital

Resumen: El aprendizaje de los estudiantes se da cada vez más en ambientes digitales tanto dentro como fuera del contexto escolar. Las evaluaciones educativas siguen esta tendencia, tanto para aprovechar las conveniencias y oportunidades que ofrecen los ambientes digitales como para reflejar los intermediarios del aprendizaje que cada vez ocupan mayor lugar en las sociedades de todo el mundo. Un contexto social relevante para el aprendizaje y la evaluación en la era digital es la gran diferencia en el acceso a la tecnología y la capacidad tecnológica entre estudiantes de diferentes segmentos sociales. Por lo tanto, ambos factores se vuelve críticos para las evaluaciones con base digital. Este capítulo examina la brecha digital entre estudiantes de diferentes segmentos sociales y discute las estrategias para minimizar sus efectos en la evaluación del aprendizaje de los estudiantes. La investigación se centra en dos tipos de grupos demográficos: género y status socioeconómico, que se han destacado en la investigación sobre la brecha digital. La investigación utiliza datos de la Asociación Internacional para la Evaluación de Logros Académicos (ICILS) de 2013, para los estudiantes de octavo grado, administrada en 21 jurisdicciones a lo largo del mundo. Proporciona una perspectiva internacional de la brecha digital como un contexto importante para la evaluación internacional y para la evaluación en jurisdicciones específicas, como México, que están llevando a cabo evaluaciones con base digital.

Palabras-clave: brecha digital; evaluaciones con base digital; ICILS

Um contexto crítico para avaliações de base digital

Resumo: A aprendizagem dos alunos está ocorrendo cada vez mais em ambientes digitais, dentro e fora do contexto escolar. As avaliações educacionais seguem essa tendência, tanto para aproveitar as conveniências e oportunidades oferecidas pelos ambientes digitais quanto para refletir os intermediários da aprendizagem que cada vez mais ocupam um lugar nas sociedades do mundo todo. Um contexto social relevante para aprendizagem e avaliação na era digital é a grande diferença no acesso à tecnologia e capacidade tecnológica entre alunos de diferentes segmentos sociais. Portanto, ambos os fatores tornam-se críticos para avaliações de base digital. Este capítulo examina a divisão digital entre alunos de diferentes segmentos sociais e discute estratégias para minimizar seus efeitos na avaliação da aprendizagem dos alunos. A pesquisa se concentra em dois tipos de grupos demográficos: gênero e status socioeconômico, que foram destacados na pesquisa sobre o fosso digital. A pesquisa usa dados da Associação Internacional para a Avaliação do Desempenho Acadêmico (ICILS) de 2013 para alunos do oitavo ano, administrados em 21 jurisdições em todo o mundo. Ele fornece uma perspectiva internacional da exclusão digital como um contexto importante para avaliação internacional e para avaliação em jurisdições específicas, como o México, que está conduzindo avaliações em uma base digital.

Palavras-chave: divisão digital; avaliações com base digital; ICILS

Digital Divide: A Critical Context for Digitally Based Assessments

In the 21st century, abilities and skills associated with information, computing and technology (ICT) are central to school learning and assessment, success in the workplace-and, more broadly, effective functioning in society. In education, assessments of educational outcomes are increasingly being conducted in digitally based environments. In Canada and the USA, almost all educational assessments conducted at state/province or national levels have components that are administered on digital platforms. International assessments of educational outcomes such as the Programme for International Student Assessment (PISA) and the Trends in International Mathematics and Science Study (TIMSS) have already started or are gearing up for assessments administered in digital environments. In Mexico, both PISA and teacher evaluations are currently administered digitally. In these assessments, access to and use of technology in everyday life, work and school contexts constitute a critical context for assessment. In particular, information and computing technology (ICT) skills become an essential component of any digitally based assessment. In addition to inequities in such competencies having important implications for access to education and employment, they also have implications for how we interpret the results of educational assessments. The validity of inferences from educational assessments that are used for evaluating educational outcomes and the effectiveness of education systems is critically dependent on the degree to which performance on the assessments is an accurate indicator of targeted knowledge, skills and competencies rather than student familiarity with and skills in using technology. Therefore, documentation and understanding of ICT skills for different student groups are essential for educators around the world as they address inequities and interpret assessment results in digital environments.

The purpose of this research is to examine the degree of digital divide among different segments of societies around the world and discuss strategies for minimizing its effect on interpretation of assessment results. Our research focuses on gender and socioeconomic status (SES) groups, two types of demographic groups for whom digital divide has been demonstrated by previous research. We examine digital divide in 21 jurisdictions based on data from the International Computer and Information Literacy Study (ICILS) conducted in 2013. Findings from this research provide insights about the degree and nature of differences, and the factors associated with these differences that may inform policy in addressing inequities. In the final part of this article, we discuss strategies to address digital divide in educational assessments.

What is the Digital Divide?

Digital divide is defined as a social inequity between individuals regarding (1) access to information and communication technology, (2) frequency of use of technology, and (3) ability to use Information Computing Technology (ICT) for different purposes (Hohlfeld, Ritzhaupt, Barron, & Kemker, 2008). There is consistent evidence of differences in ICT access, use and skills between gender, socio-economic status (SES) and ethnic groups. In previous research, an association between digital skills and home ICT access, SES, gender, and history of using ICTs was identified (Zhong, 2011). Research has also demonstrated gender differences with evidence of boys having better technology skills and more positive attitudes toward computers than girls have (Hargittai & Shafer, 2006; Imhof, Vollmeyer & Beierlein, 2007). In addition, poor and minority families in the USA have been identified as being less likely to have access to a computer and broadband Internet connection at home and less likely to have the necessary skills and knowledge to meaningfully use these resources (Attewell, 2001; Hesseldahl, 2008). There also is evidence that African-American males are less likely to meaningfully use ICT resources when compared to their African-American female counterparts as well as both male and female Caucasians (Jackson et al., 2008).

As paper-and-pencil assessments transition into digital environments, examinee ICT capabilities become relevant to their performances on assessments. The ICT-related knowledge, skills and competencies may affect students' ability to read, write, navigate through and engage with the assessments digitally. As demonstrated by previous research, ICT usage is closely related to academic performance in general (Jackson et al., 2008). Even though many assessments transitioning to digital environments are conducting mode effect studies, examining comparability of scores from paper-based versus digitally based assessments, digital divide may affect the validity of comparisons of gender, SES, and ethnic group performances. When groups have different access to and experience with technology, mode effects may be different for these groups, which may affect score comparisons. That is gender, ethnic and language group score comparisons may be functions of digital divide and not reflect true group differences.

Data Sources and Methods

ICILS, conducted by the International Association for Assessment of Educational Achievement (IEA) in 2013, assessed 14-year-olds' Computer and Information Literacy (CIL) in 21 jurisdictions that spanned Europe, Latin America and Asia. Most of these jurisdictions were countries but also included two provinces (Ontario and Newfoundland/Labrador) in Canada and a city in Argentina, Buenos Aires (see Table 1).

 Table 1

 Participating jurisdictions (sample sizes ranging between 1,000 to 3,700)

Argentina (Buenos Aires)	Germany	Russian Federation
Australia	Hong Kong*	Slovak Republic
Canada (Newfoundland and Labrador)	Korea	Slovenia
Canada (Ontario)	Lithuania	Switzerland
Chile	Netherlands	Thailand
Croatia	Norway	Turkey
Czech republic	Poland	
Denmark*		

*did not meet sampling requirements

The target construct of the CIL assessment is defined as an "individual's ability to use computers to investigate, create, and communicate in order to participate effectively at home, at school, in the workplace, and in society" (Fraillon, Schulz & Ainley, 2013). The CIL consists of two strands: (1) collecting and managing information and (2) producing and exchanging information. The *Collecting and managing information* strand assesses students' knowledge about and understanding of computer use, ability to manage information and their ability to access and evaluate information. The *Producing and exchanging information* strand assesses students' ability to create, transform, share and use information safely and securely in digital environments. There are 62 tasks, organized into four modules. Each module is organized around a theme that included setting up an online collaborative workspace, planning a website, managing files and using online database tools. Each student was administered two of the four modules (See Figure 1). Responses to the tasks were scaled using item response theory and CIL scores were set to have a mean of 500 and standard deviation of 100.

\frown	After School Exercise	Band Competition	
Students set up an online collaborative workspace to share information and then selected and adapted information to create an advertising poster for an after-school exercise		Students planned a website, edited an image, and used a simple website builder to create a webpage containing information about a school band competition.	
	program. FOUR M	ODULES	
	Breathing	School Trip	
	Students managed files and collected and evaluated information needed to create a presentation explaining the process of breathing to 8- or 9- year old students.	Students helped plan a school trip using online database tools. Students required to select and adapt information to produce an information sheet about the trip for their peers.	

Figure 1. Description of the four modules

Our research examined the degree of differences between gender and SES groups in CIL as well as factors that might be associated with the group differences. The CIL scores were compared for gender and the three SES groups (lowest, medium, highest). This was followed up with exploration of key variables that may be associated with digital divide between gender and SES groups and included student access, interest and experience. Gender and SES groups were compared based on their responses to the following questions and the composite scale scores based on responses to a set of questions related to the themes:

- Number of computers currently used in the home
- Interest and enjoyment using ICT (composite scale)
- Use of specific ICT applications (composite scale)
- Use of ICT for social communication (composite scale)
- Use of information for exchanging information (composite scale)
- Use of ICT during lessons at school (composite scale).

Digital Divide in 21 Jurisdictions

The digital literacy skills and competencies are fundamental for learning, employment and daily functioning of individuals and have great importance for educational systems around the world. Additionally, differences among jurisdictions with respect to ICT skills can have an impact on the comparability of jurisdiction performances on international assessments administered digitally. Before delving into the digital divide within jurisdictions we present a brief overview of differences across jurisdictions. The scores of students in 21 jurisdictions who participated in ICILS are summarized in Figure 2 below, ordered from highest (Czech Republic) to lowest (Turkey). Results indicate a great degree of differences in CIL scores between jurisdictions. Two of the jurisdictions, Thailand and Turkey, on the average performed more than one standard deviation below the international average of 500 (see Figure 2).

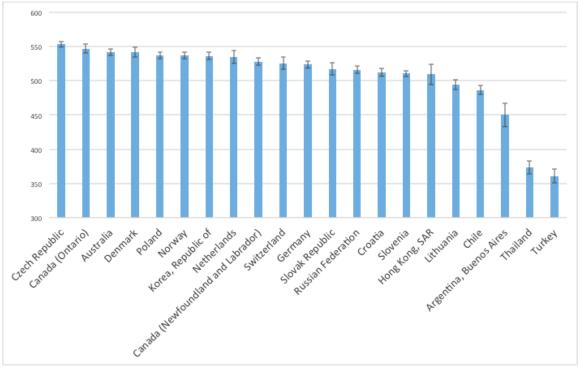


Figure 2. Mean CIL scores (with 2 standard error bands, international Mean= 500, SD = 100)

Gender Differences

Results indicate a large within jurisdiction variation on CIL scores in addition to between jurisdictions. In all jurisdictions, except Buenos Aires, Switzerland, Thailand, and Turkey, differences between gender groups are large in favor of females (Figure 3). This finding is a reversal of the gender differences in digital literacy and technology skills that were identified in previous research. In Buenos Aires, Switzerland, Thailand, and Turkey, the observed differences were also higher for females, but they were small and statistically not significant. In addition to presenting gender differences, Figure 3 highlights within jurisdiction variability in scores that complicate simplistic interpretation of country rankings. For example, even though the Czech Republic has the highest CIL scores overall, girls in Ontario, Australia, Norway and Korea are scoring as high as the Czech boys.

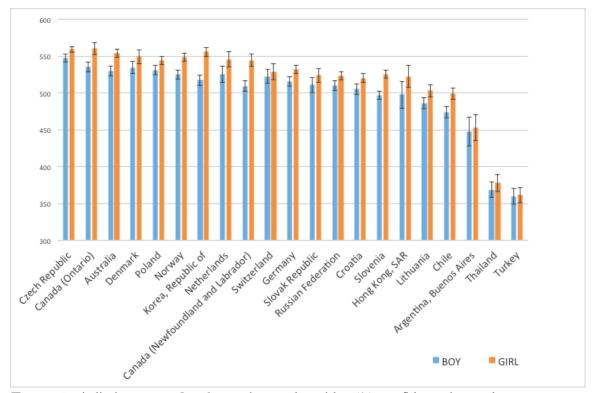


Figure 3. Jurisdiction mean CIL Scores by gender with 95% confidence interval

We explored how gender groups varied with respect to access, interest and enjoyment, and experience with ICT. Results indicated significant differences between gender groups on the number of computers used at home, interest in and enjoyment of ICT, and use of ICT for social communication. Consistently across all jurisdictions, boys reported having greater access to computers at home (See Figure 4), and in many cases, these differences were statistically significant. This is a surprising finding given that on average the gender groups come from comparable SES backgrounds and therefore from families with similar levels of affluence. Additionally, girls tend to be outperforming boys despite reporting lower levels of access to computers at home. This finding could be due to two possibilities: (1) Reporting bias. That is boys could be reporting more, or girls less, access to computers in households even though access for boys than for girls; such systematic bias may tell us something of social norms regarding gendered differences in computer access. For instance, parents may think is is more important to obtain a computer for boys to play games on than for girls.

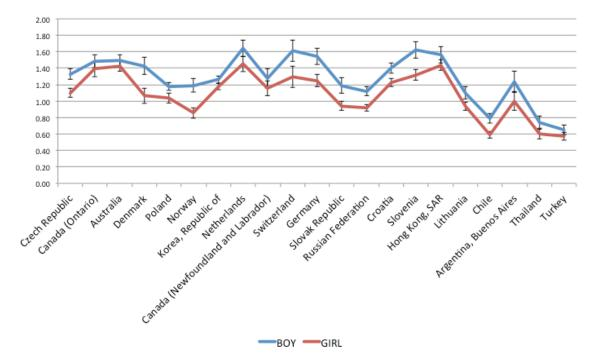


Figure 4. Number of computers used at home by gender with 95% confidence intervals

Interest and enjoyment typically were among the strongest predictors of learning and achievement. Despite performing lower compared to girls, boys tended to report greater interest and enjoyment in ICT in all jurisdictions (see Figure 5). This finding raises questions about whether boys and girls use ICT differently. Indeed, girls reported greater use of ICT for social communication in all the jurisdictions except in Turkey, where such use of ICT was higher for boys (see Figure 6). Girls also reported greater use of ICT for exchanging information in some jurisdictions; however, patterns of differences were inconsistent across jurisdictions (Figure 7). Although girls reported greater levels of use of ICT for exchanging information in Ontario, Australia and Newfoundland and Labrador, boys reported higher use of ICT for such purposes in the Czech Republic. No significant differences were observed between boys and girls in use of ICT applications, except in Turkey where boys report greater use of ICT applications and use of ICT in lessons at school.

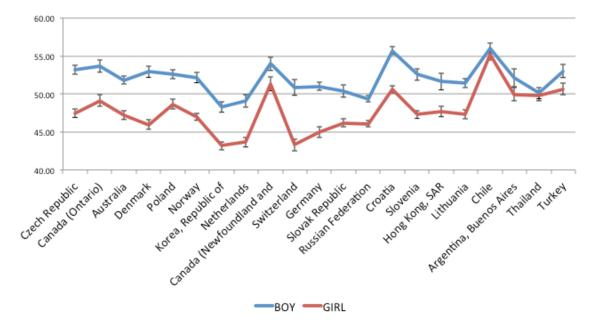


Figure 5. Interest and enjoyment in using ICT by gender with 95% confidence intervals

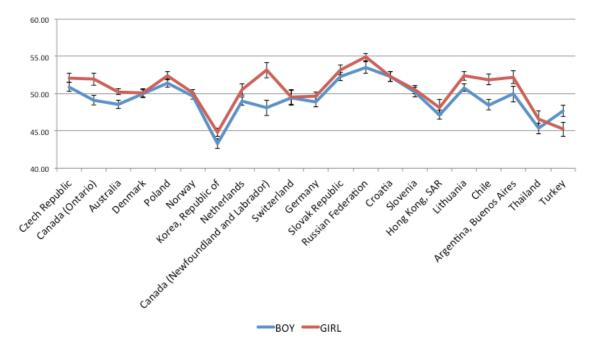


Figure 6. Use of ICT for Social Communication by gender

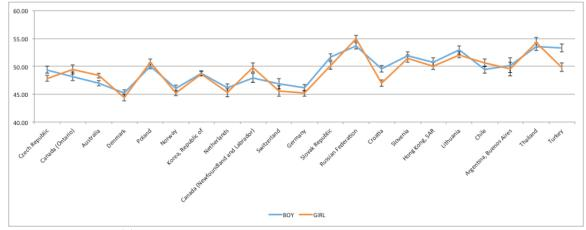


Figure 7. Use of ICT for exchanging information by gender with 95% confidence intervals

SES Differences

It is important to keep in mind that on average gender groups are expected to have comparable access to technology at home and school yet are demonstrating large differences in performance on CIL in a great majority of the jurisdictions. As segments of the society, SES groups are the ones for whom we would expect the largest digital divide. We have used the composite SES scale available in the ICILS database. SES in ICILS (S_NISB) is a composite scale with a mean of 50 and standard deviation of 10, based on student-reported parent occupations and educational attainment, and home literacy resources. This composite scale was used to split students into three SES groups within each jurisdiction based on within country distributions: low (lowest 33%), medium, high (highest 33%).

The findings indicate a SES digital divide in all jurisdictions except for the Netherlands, where SES data did not exist (see Figure 8). The gap is lowest in Hong Kong (24 scale score points between lowest and highest SES) and highest in Thailand (93 scale score points between lowest and highest SES). These differences range between half a standard deviation in Hong Kong to almost a full standard deviation in Thailand. It is important to note that the highest SES groups in all the jurisdictions performed well, above the international mean, except in Thailand and Turkey.

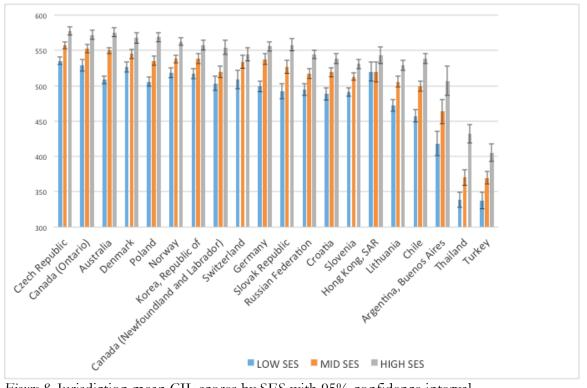


Figure 8. Jurisdiction mean CIL scores by SES with 95% confidence interval

Similar to gender group analyses, we examined access, interest and use by SES in each jurisdiction. The results indicated significant differences between SES groups on the numbers of computers used at home, interest and enjoyment using ICT, use of specific ICT applications, and frequency of use of computers at home.

As expected, the findings indicate significant differences in the number of computers used at home between the lowest and the highest SES groups, except in Norway and Korea (see Figure 9), with highest SES groups reporting use of approximately 0.5 computer higher than the lowest SES group. Large differences could be seen in some of the high performing jurisdictions such as Ontario, Australia and Switzerland as well as the low performing jurisdictions such as Thailand and Turkey.

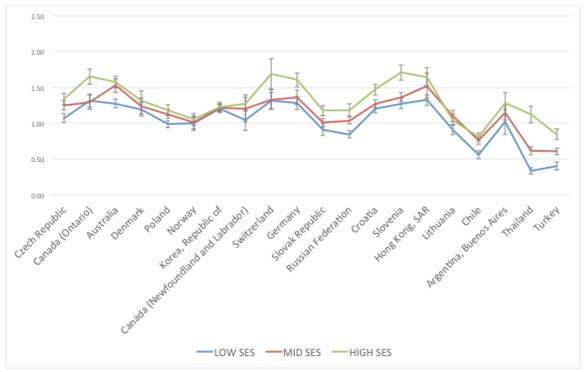


Figure 9. Number of computers used at home by SES

Unlike differences in access to computers, differences in interest and enjoyment were small and statistically insignificant between SES groups except for Hong Kong, Chile, Thailand and Turkey, where mixed results were obtained (Figure 10). Although in Hong Kong, Thailand, and Turkey the highest SES groups reported greatest interest and enjoyment, in Chile the lowest SES group reported higher interest and enjoyment than the highest SES group. This finding in Chile is consistent with the gender differences in interest and enjoyment where boys performed lower despite reporting greater levels of interest and enjoyment in ICT. Similarly, in Chile, the lowest SES group performed much lower than the highest SES group (close to one standard deviation on the CIL scale) yet are reporting greater levels of interest and enjoyment. Both gender and SES group trends in Chile suggest a weak link between reported interest and enjoyment of using ICT with performance on the more complex CIL tasks. For example, playing games on computers may not indicate competency in solving complex CIL tasks and enjoying doing that does not translate into competencies associated with CIL.

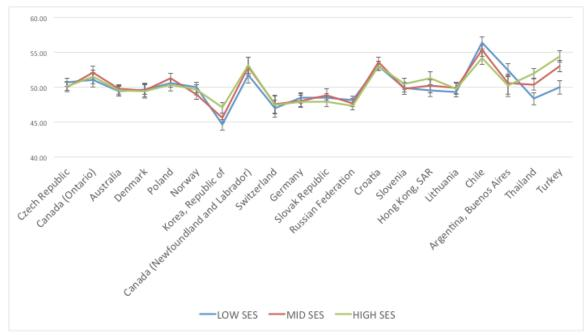


Figure 10. Interest and Enjoyment in Using ICT by SES (M=50, SD=10) with 95% confidence interval

The differences between SES groups were also reported in students' use of ICT applications, for social communication and for exchanging information. However, there was a not simple pattern for SES differences across jurisdictions. In all jurisdictions students from the highest SES groups reported higher levels of use of ICT applications (See Figure 11), except for Chile and Buenos Aires where the differences were small.

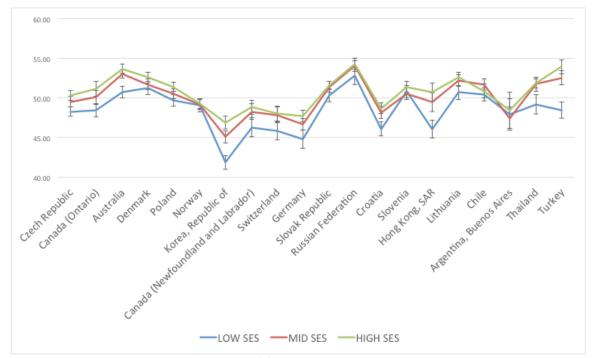


Figure 11. Experience: Use of specific ICT applications by SES (M=50, SD=1)

Introduction to the special issue

Patterns for use of ICT for social communication varied across jurisdictions. In high performing jurisdictions such as Czech Republic, Ontario, and Australia the highest SES groups reported the lowest level of use of ICT for social communication, whereas in low performing jurisdictions the highest SES groups used ICT for social communication the most (Figure 12). In most jurisdictions there were very small differences between SES groups in their use of ICT for social purposes; the exceptions were in Thailand and Turkey.

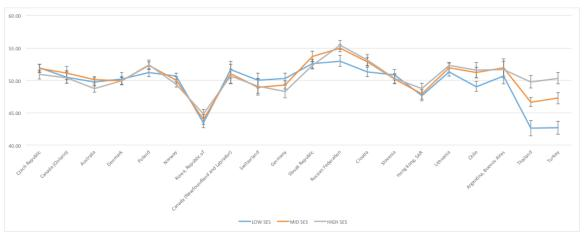


Figure 12. Use of ICT for Social Communication by SES with 95% confidence intervals

Use of ICT for exchanging information patterns varied similarly. The patterns were consistent to some degree with use of ICT for social communication. In high performing jurisdictions the lowest SES group reported the greatest usage, whereas in the lowest performing jurisdictions the opposite was true. However, the order of the use of ICT for exchanging information did not have a consistent pattern for SES groups among the rest of the jurisdictions (Figure 13).

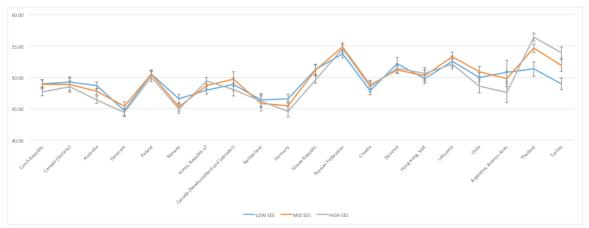


Figure 13. Use of ICT for exchanging information by SES

The differences between SES groups described so far have been primarily in out-of-school contexts. An important question is whether students from different SES groups have different experiences with computers within school contexts, given they are likely to attend schools with differing degrees of ICT resources. In the ICILS, with respect to use of ICT during lessons at schools, we see variability across jurisdictions but not SES (See Figure 14). There does not seem to

be a correlation between use of ICT in lessons and CIL scores. In the highest performing jurisdiction, the Czech Republic, for example, students have reported lower levels of use of ICT in lessons than two of the lowest performing jurisdictions, Thailand and Turkey.

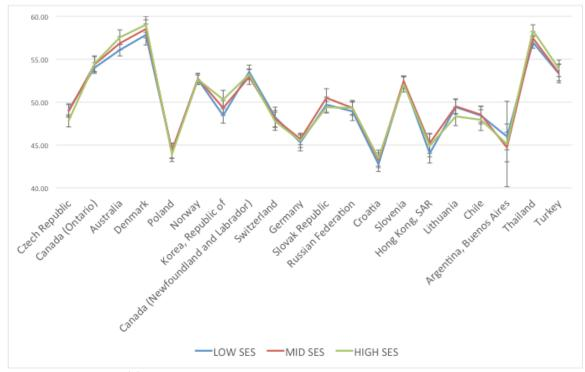


Figure 14. Use of ICT during Lessons at School by SES with 95% confidence intervals

Summary and Implications

There is consistent evidence of gender as well as SES digital divide with respect to access, experience and use in the 21 jurisdictions we examined. The gender gap in scores tends to range between 13 scale score points in the Russian Federation to 38 scale score points in Korea in favor of girls, among jurisdictions where significant differences were observed (Buenos Aires, Switzerland, Thailand, and Turkey showed no significant gender gap). The SES gap is larger, ranging between 24 scale score points in Hong Kong and 93 scale score points in Thailand. Even though the focus of this chapter is on digital divide within jurisdictions, between jurisdictions differences in ICT skills can have important implications for comparing these jurisdictions on international assessments more broadly. As mentioned earlier, this is important where international assessments increasingly may be taking place using digital electronic means. It is important to note that the largest differences in CIL scores were observed between rather than within jurisdictions. Even though 16 of the 21 jurisdictions had average scores above the international mean of 500, the five lowest performing jurisdictions had average scores that were at least 100 scale score points, or 1 standard deviation, lower than the highest performing jurisdiction, the Czech Republic. The two lowest performing jurisdictions Thailand (average 373) and Turkey (average 360) had average scores that were close to 1.5 standard deviations lower than the Czech Republic (average 553).

These findings have important implications for education systems, particularly those for whom educational assessment and evaluations are conducted in digital environments. The results regarding SES differences confirm previous findings regarding SES digital divide; however, gender differences are <u>reversed</u> in the ICILS 2013 compared to previous research, where boys tended to outperform girls. Both sets of findings highlight important implications for education systems. In the paragraphs below, we discuss considerations and strategies for addressing the digital divide in educational assessments in order to minimize the effects of digital divide for different groups.

Educational assessments are used to examine trends in achievement gaps and compare student performance between ethnic, language and other groups over time. The existence of a digital divide with respect to CIL between jurisdictions and between gender and SES groups within jurisdictions points to a possible widening achievement gaps on assessments which may not be true reflections of group differences in knowledge, skills and competencies, but rather reflect differences in ICT knowledge, skills and competencies. As we move from paper and pencil assessments to digital assessments, what can we do to minimize effects of the digital divide on assessment results? We recommend that the following six strategies be used in combination with each other.

- 1. Familiarize students with the digital environment and assessment mode as part of assessment, as well as prior to assessment, by distributing sample tasks to schools and classrooms. These practice tasks/tests can be used by teachers and educators in general in classroom contexts and can play an important role in providing opportunities to students who may not be familiar with task formats or the digital platform to engage with them and minimize potential effects of digital divide.
- 2. Provide widely accessible, effective tutorials prior to or during the assessment. A tutorial about the assessment that describes the assessment as well as introducing students to how to navigate when taking the assessment, how to use different tools, and how to enter their responses can play an important role in reducing the disadvantage some students may have due to unfamiliarity with the digital test-taking experience.
- 3. Administer surveys of digital access and experience along with assessments to examine and understand the degree to which ICT skills are related to performance on the assessment. It is unlikely to be able to eliminate all disadvantage the digital divide may have on assessment performance. An important step to examining the effect of digital divide on the validity of inferences can be explored by examining the degree to which familiarity with the performance is associated with performance on the assessment.
- 4. Design tests with examinees with the least access and experience in mind instead of taking advantage of the most recent technological developments. Finding the right balance between developing digital assessments that students are currently familiar with and ones that will continue to be appropriate several years into the future when assessments may still need to be used is indeed challenging. However, designing assessments with the most advanced technology is likely to disadvantage students who may not have had a chance to use such technology.
- 5. Conduct try-outs, think aloud protocol studies or cognitive labs to examine student engagement with digitally-based assessments. Even though the design

principles above may provide good rules of thumb, effects of each strategy on performance or effects of different technological elements are not known. Small scale, targeted try-outs, think-aloud studies, or cognitive labs conducted with diverse student groups with differing degrees of ICT skills can help identify which design elements may need to be altered to minimize digital divide effects.

6. Continue checking for possible digital divide and mode effects over time as they are expected to change with the changing access and experience with ICT. We can be certain to expect shifts in both the levels of ICT competencies as well as the degree and nature of digital divide, in similar ways as the gender differences have reversed during the last decade, with girls now outperforming boys. What may seem cutting-edge technology available to only the most advantaged students may become commonplace and widely available in a short period of time, as we have experienced during the last 20 years. Consequently, any disadvantage due to digital divide may change both in nature and size. Therefore, the appropriateness of the digital environment and its potential effect on student performance needs to be examined and updated as part of validity investigations.

References

- Attewell, P. (2001). Comment: The first and second digital divides. *Sociology of education*, 74(3), 252-259.
- Fraillon, J., Schulz, W., & Ainley, J. (2013). International Computer and Information Literacy Study: Assessment Framework. Amsterdam: International Association for the Evaluation of Educational Achievement.
- Hesseldahl, A. (2008). Bringing broadband to the urban poor. BusinessWeek.com, 31.
- Hohlfeld, T., Ritzhaupt, A., Barron, A., & Kemker, K. (2008). Examining the digital divide in K-12 public schools: Four-year trends for supporting ICT literacy in Florida. *Computers & Education*, *51*(4), 1648–1663.
- Hargittai, E., & Shafer, S. (2006). Differences in actual and perceived online skills: The role of gender. *Social Science Quarterly*, 87(2), 432-448.
- Imhof, M., Vollmeyer, R., & Beierlein, C. (2007). Computer use and the gender gap: The issue of access, use, motivation, and performance. *Computers in human behavior*, 23(6), 2823-2837.
- Jackson, L. A., Zhao, Y., Kolenic III, A., Fitzgerald, H. E., Harold, R., & Von Eye, A. (2008). Race, gender, and information technology use: the new digital divide. *CyberPsychology & Behavior*, 11(4), 437-442.
- Zhong, Z. J. (2011). From access to usage: The divide of self-reported digital skills among adolescents. *Computers & Education*, 56(3), 736-746

About the Authors

Kadriye Ercikan

University of British Columbia

Kadriye Ercikan is Professor of Education at the Faculty of Education at the University of British Columbia and Vice President of Statistical Analysis, Data Analysis, and Psychometric Research (SADA&PR) at ETS. Her scholarship focuses on design, analysis, interpretation and validity issues

Introduction to the special issue

in large-scale assessments of educational outcomes and research methods in education. She has conducted research on translation, language and cultural issues in measurement, validating score meaning using response processes, assessment of historical thinking, and the contribution of different research paradigms to creating knowledge and making generalizations in education research. In 2000, she received an Early Career Award from the University of British Columbia, and in 2010, she received the AERA Division D Significant Contributions to Educational Measurement and Research Methodology Award for her co-edited volume *Generalizing from Educational Research: Beyond Qualitative and Quantitative Polarization.* She has been a member of the National Academy of Education Committee on Foundations of Educational Measurement and has served as an elected member of the National Council on Measurement in Education Board of Directors. She is currently a Fellow of the International Academy of Education and Vice-President of AERA's Division D.

Mustafa Asil

University of Otago

Mustafa Asil is a research fellow at the Educational Assessment Research Unit (EARU), University of Otago, New Zealand. He is responsible for providing research and psychometric support in the execution of the National Monitoring Study of Student Achievement (NMSSA) Project. Mustafa is a psychometrician and a quantitative data analyst with a strong research interest in comparability of large-scale assessments across languages and cultures, and measurement equivalence.

Raman Grover

Ministry of Education, British Columbia, Canada

Raman Grover is a psychometrician at the Ministry of Education for the province of British Columbia in Canada. He provides psychometric expertise for large-scale provincial assessment programs. Raman's research interests are focused on issues of fairness and bias for disadvantaged populations taking multilingual assessments, including investigating score comparability and differential item functioning in heterogeneously diverse testing populations.

About the Guest Editors

Lorin W. Anderson

University of South Carolina (Emeritus) anderson.lorinw@gmail.com

Lorin W. Anderson is a Carolina Distinguished Professor Emeritus at the University of South Carolina, where he served on the faculty from August, 1973, until his retirement in August, 2006. During his tenure at the University he taught graduate courses in research design, classroom assessment, curriculum studies, and teacher effectiveness. He received his Ph.D. in Measurement, Evaluation, and Statistical Analysis from the University of Chicago, where he was a student of Benjamin S. Bloom. He holds a master's degree from the University of Minnesota and a bachelor's degree from Macalester College. Professor Anderson has authored and/or edited 18 books and has had 40 journal articles published. His most recognized and impactful works are *Increasing Teacher Effectiveness, Second Edition*, published by UNESCO in 2004, and *A Taxonomy of Learning, Teaching, and Assessing: A Revision of Bloom's Taxonomy of Educational Objectives*, published by Pearson in 2001. He is a co-founder of the Center of Excellence for Preparing Teachers of Children of Poverty, which is celebrating its 14th anniversary this year. In addition, he has established a scholarship program for first-generation college students who plan to become teachers.

Maria de Ibarrola

Center for Research and Advanced Studies mdeibarrola@gmail.com

Maria de Ibarrola is a Professor and high-ranking National Researcher in Mexico, where since 1977 she has been a faculty-member in the Department of Educational Research at the Center for Research and Advanced Studies. Her undergraduate training was in sociology at the National Autonomous University of Mexico, and she also holds a master's degree in sociology from the University of Montreal (Canada) and a doctorate from the Center for Research and Advanced Studies in Mexico. At the Center she leads a research program in the politics, institutions and actors that shape the relations between education and work; and with the agreement of her Center and the National Union of Educational Workers, for the years 1989-1998 she served as General Director of the Union's Foundation for the improvement of teachers' culture and training. Maria has served as President of the Mexican Council of Educational Research, and as an adviser to UNESCO and various regional and national bodies. She has published more than 50 research papers, 35 book chapters, and 20 books; and she is a Past-President of the International Academy of Education.

D. C. Phillips

Stanford University

d.c.phillips@gmail.com

D. C. Phillips was born, educated, and began his professional life in Australia; he holds a B.Sc., B.Ed., M. Ed., and Ph.D. from the University of Melbourne. After teaching in high schools and at Monash University, he moved to Stanford University in the USA in 1974, where for a period he served as Associate Dean and later as Interim Dean of the School of Education, and where he is currently Professor Emeritus of Education and Philosophy. He is a philosopher of education and of social science, and has taught courses and also has published widely on the philosophers of science Popper, Kuhn and Lakatos; on philosophical issues in educational research and in program evaluation; on John Dewey and William James; and on social and psychological constructivism. For several years at Stanford he directed the Evaluation Training Program, and he also chaired a national Task Force representing eleven prominent Schools of Education that had received Spencer Foundation grants to make innovations to their doctoral-level research training programs. He is a Fellow of the IAE, and a member of the U.S. National Academy of Education, and has been a Fellow at the Center for Advanced Study in the Behavioral Sciences. Among his most recent publications are the *Encyclopedia of Educational Theory and Philosophy* (Sage; editor) and *A Companion to John Dewey's "Democracy and Education"* (University of Chicago Press).

SPECIAL ISSUE Historical and Contemporary Perspectives on Educational Evaluation

education policy analysis archives

Volume 26 Number 51

April 16, 2018

ISSN 1068-2341



SUMERIGHTS RESERVED Readers are free to copy, display, and distribute this article, as long as the work is attributed to the author(s) and **Education Policy Analysis Archives**, it is distributed for non-commercial purposes only, and no alteration or transformation is made in the work. More details of this Creative Commons license are available at

http://creativecommons.org/licenses/by-nc-sa/3.0/. All other uses must be approved by the author(s) or **EPAA**. **EPAA** is published by the Mary Lou Fulton Institute and Graduate School of Education at Arizona State University Articles are indexed in CIRC (Clasificación Integrada de Revistas Científicas, Spain), DIALNET (Spain), <u>Directory of Open Access Journals</u>, EBSCO Education Research Complete, ERIC, Education Full Text (H.W. Wilson), QUALIS A1 (Brazil), SCImago Journal Rank; SCOPUS, SOCOLAR (China).

Please send errata notes to Audrey Amrein-Beardsley at Audrey.beardsley@asu.edu

Join EPAA's Facebook community at <u>https://www.facebook.com/EPAAAAPE</u> and Twitter feed @epaa_aape.

education policy analysis archives editorial board

Lead Editor: Audrey Amrein-Beardsley (Arizona State University) Editor Consultor: Gustavo E. Fischman (Arizona State University) Associate Editors: David Carlson, Lauren Harris, Eugene Judson, Mirka Koro-Ljungberg, Scott Marley, Iveta Silova, Maria Teresa Tatto (Arizona State University)

Cristina Alfaro San Diego State University

Gary Anderson New York University

Michael W. Apple University of Wisconsin, Madison Jeff Bale OISE, University of Toronto, Canada Aaron Bevanot SUNY Albany

David C. Berliner Arizona State University Henry Braun Boston College

Casey Cobb University of Connecticut

Arnold Danzig San Jose State University

Linda Darling-Hammond Stanford University

Elizabeth H. DeBray University of Georgia

Chad d'Entremont Rennie Center for Education Research & Policy

John Diamond University of Wisconsin, Madison

Matthew Di Carlo Albert Shanker Institute

Sherman Dorn Arizona State University

Michael J. Dumas University of California, Berkeley

Kathy Escamilla University of Colorado, Boulder

Yariv Feniger Ben-Gurion University of the Negev

Melissa Lynn Freeman Adams State College

Rachael Gabriel University of Connecticut Amy Garrett Dikkers University of North Carolina, Wilmington

Gene V Glass Arizona State University

Ronald Glass University of California, Santa Cruz Jacob P. K. Gross University of Louisville Eric M. Haas WestEd

Julian Vasquez Heilig California State University, Sacramento Kimberly Kappler Hewitt University of North Carolina Greensboro

Aimee Howley Ohio University

Steve Klees University of Maryland Jaekyung Lee SUNY Buffalo

Jessica Nina Lester Indiana University

Amanda E. Lewis University of Illinois, Chicago

Chad R. Lochmiller Indiana University

Christopher Lubienski Indiana University

Sarah Lubienski Indiana University

William J. Mathis University of Colorado, Boulder

Michele S. Moses University of Colorado, Boulder

Julianne Moss Deakin University, Australia

Sharon Nichols University of Texas, San Antonio

Eric Parsons University of Missouri-Columbia

Amanda U. Potterton University of Kentucky Susan L. Robertson Bristol University

Gloria M. Rodriguez University of California, Davis

R. Anthony Rolle University of Houston

 A. G. Rud Washington State University
 Patricia Sánchez University of University of Texas, San Antonio

Janelle Scott University of California, Berkeley Jack Schneider College of the Holy Cross

Noah Sobe Loyola University

Nelly P. Stromquist University of Maryland

Benjamin Superfine University of Illinois, Chicago

Adai Tefera Virginia Commonwealth University

Tina Trujillo University of California, Berkeley

Federico R. Waitoller University of Illinois, Chicago

Larisa Warhol University of Connecticut

John Weathers University of Colorado, Colorado Springs

Kevin Welner University of Colorado, Boulder

Terrence G. Wiley Center for Applied Linguistics

John Willinsky Stanford University

Jennifer R. Wolgemuth University of South Florida

Kyo Yamashiro Claremont Graduate University

archivos analíticos de políticas educativas consejo editorial

Editor Consultor: **Gustavo E. Fischman** (Arizona State University) Editores Asociados: **Armando Alcántara Santuario** (Universidad Nacional Autónoma de México), **Jason Beech**, (Universidad de San Andrés), **Angelica Buendia**, (Metropolitan Autonomous University), **Ezequiel Gomez Caride**, (Pontificia Universidad Católica Argentina), **Antonio Luzon**, (Universidad de Granada), **José Luis Ramírez**, Universidad de Sonora)

Claudio Almonacid Universidad Metropolitana de Ciencias de la Educación, Chile

Miguel Ángel Arias Ortega Universidad Autónoma de la Ciudad de México Xavier Besalú Costa Universitat de Girona, España

Xavier Bonal Sarro Universidad Autónoma de Barcelona, España

Antonio Bolívar Boitia Universidad de Granada, España

José Joaquín Brunner Universidad Diego Portales, Chile

Damián Canales Sánchez Instituto Nacional para la Evaluación de la Educación, México

Gabriela de la Cruz Flores Universidad Nacional Autónoma de México Marco Antonio Delgado Fuentes Universidad Iberoamericana, México

Inés Dussel, DIE-CINVESTAV, México

Pedro Flores Crespo Universidad Iberoamericana, México Ana María García de Fanelli Centro de Estudios de Estado y Sociedad (CEDES) CONICET, Argentina Juan Carlos González Faraco Universidad de Huelva, España

María Clemente Linuesa Universidad de Salamanca, España

Jaume Martínez Bonafé Universitat de València, España

Alejandro Márquez Jiménez Instituto de Investigaciones sobre la Universidad y la Educación, UNAM, México

María Guadalupe Olivier Tellez, Universidad Pedagógica Nacional, México Miguel Pereyra Universidad de

Granada, España

Mónica Pini Universidad Nacional de San Martín, Argentina

Omar Orlando Pulido Chaves Instituto para la Investigación Educativa y el Desarrollo Pedagógico (IDEP) José Luis Ramírez Romero Universidad Autónoma de Sonora, México Paula Razquin Universidad de San Andrés, Argentina

José Ignacio Rivas Flores Universidad de Málaga, España Miriam Rodríguez Vargas Universidad Autónoma de Tamaulipas, México

José Gregorio Rodríguez Universidad Nacional de Colombia, Colombia Mario Rueda Beltrán Instituto de Investigaciones sobre la Universidad y la Educación, UNAM, México José Luis San Fabián Maroto Universidad de Oviedo, España

Jurjo Torres Santomé, Universidad de la Coruña, España

Yengny Marisol Silva Laya Universidad Iberoamericana, México

Ernesto Treviño Ronzón Universidad Veracruzana, México

Ernesto Treviño Villarreal Universidad Diego Portales Santiago, Chile Antoni Verger Planells Universidad Autónoma de Barcelona, España

Catalina Wainerman Universidad de San Andrés, Argentina Juan Carlos Yáñez Velazco Universidad de Colima, México

arquivos analíticos de políticas educativas conselho editorial

Editor Consultor: **Gustavo E. Fischman** (Arizona State University) Editoras Associadas: **Kaizo Iwakami Beltrao**, (Brazilian School of Public and Private Management - EBAPE/FGV, Brazil), **Geovana Mendonça Lunardi Mende**s (Universidade do Estado de Santa Catarina), **Gilberto José Miranda**, (Universidade Federal de Uberlândia, Brazil), **Marcia Pletsch, Sandra Regina Sales** (Universidade Federal Rural do Rio de Janeiro)

Almerindo Afonso Universidade do Minho Portugal

Rosanna Maria Barros Sá Universidade do Algarve Portugal

Maria Helena Bonilla Universidade Federal da Bahia Brasil

Rosa Maria Bueno Fischer Universidade Federal do Rio Grande do Sul, Brasil

Alice Casimiro Lopes Universidade do Estado do Rio de Janeiro, Brasil

Suzana Feldens Schwertner Centro Universitário Univates Brasil

Flávia Miller Naethe Motta Universidade Federal Rural do Rio de Janeiro, Brasil **Alexandre Fernandez Vaz** Universidade Federal de Santa Catarina, Brasil

Regina Célia Linhares Hostins Universidade do Vale do Itajaí, Brasil

Alfredo Macedo Gomes Universidade Federal de Pernambuco Brasil

Jefferson Mainardes Universidade Estadual de Ponta Grossa, Brasil

Jader Janer Moreira Lopes Universidade Federal Fluminense e Universidade Federal de Juiz de Fora, Brasil

Debora Nunes Universidade Federal do Rio Grande do Norte, Brasil

Alda Junqueira Marin Pontifícia Universidade Católica de São Paulo, Brasil

Dalila Andrade Oliveira Universidade Federal de Minas Gerais, Brasil **José Augusto Pacheco** Universidade do Minho, Portugal

Jane Paiva Universidade do Estado do Rio de Janeiro, Brasil

Paulo Alberto Santos Vieira Universidade do Estado de Mato Grosso, Brasil

Fabiany de Cássia Tavares Silva Universidade Federal do Mato Grosso do Sul, Brasil

António Teodoro Universidade Lusófona Portugal

Lílian do Valle Universidade do Estado do Rio de Janeiro, Brasil

Alfredo Veiga-Neto Universidade Federal do Rio Grande do Sul, Brasil